


LANGFORD2 CHAIR ASSEMBLY INSTRUCTIONS



DO NOT RETURN PRODUCT TO THE STORE individual stores do not stock parts.

If a part is missing or damaged, call our toll - free customer service line.

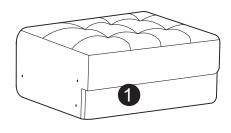
Need parts or assistance?
Please call:

866-626-7826

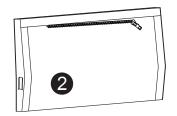
For prompt, reliable service; please have your assembly manual ready.

WARNING

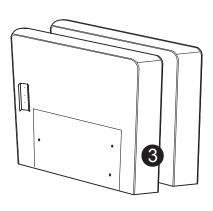
- This product has been designed for seating one (1) average adult. To prevent injury and damage to this unit, PROHIBIT jumping on it.
- This product is designed for home use and not intended for commercial use.
- Children under the age of 5, small infants and babies should not sleep alone on this product for safety reasons.
- Recommended # of people needed for handling: 2 (however it is always better to have an extra hand.)
- THIS INSTRUCTION BOOKLET CONTAINS IMPORTANT SAFETY INFORMATION. PLEASE READ AND KEEP FOR FUTURE REFERENCE.




Seat Body QTY:1



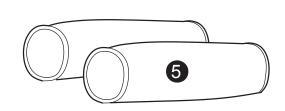
Backrest QTY:1



Arm QTY:1 Pair



Back Cushion QTY:2

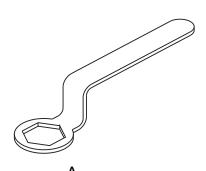


Pillow QTY:2



Leg QTY:4

HARDWARE



Spanner 14mm QTY: 1 PC



B
Threaded Rod
M8 x 70mm
QTY: 6 PCS



C Washer M8 x 22mm QTY : 6 PCS



D Spring Washer M8 QTY: 6 PCS

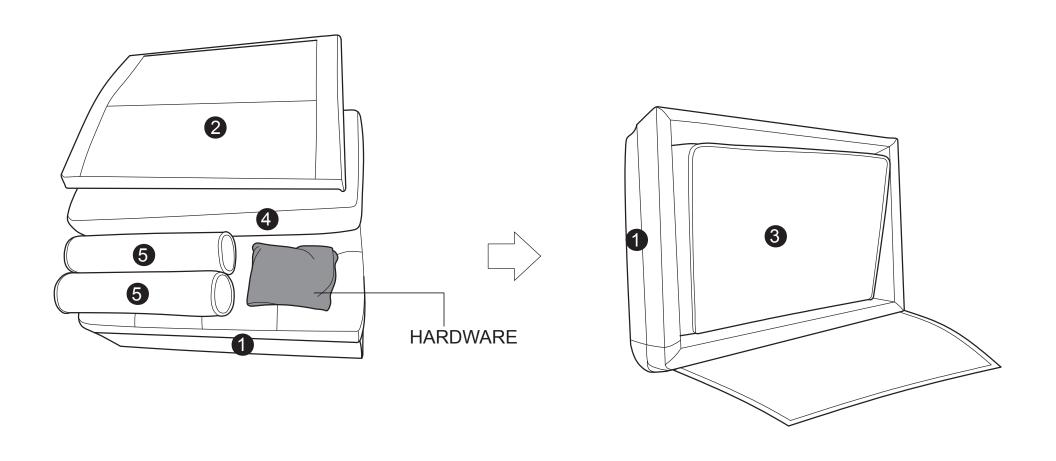


E Nut M8 QTY: 6 PCS

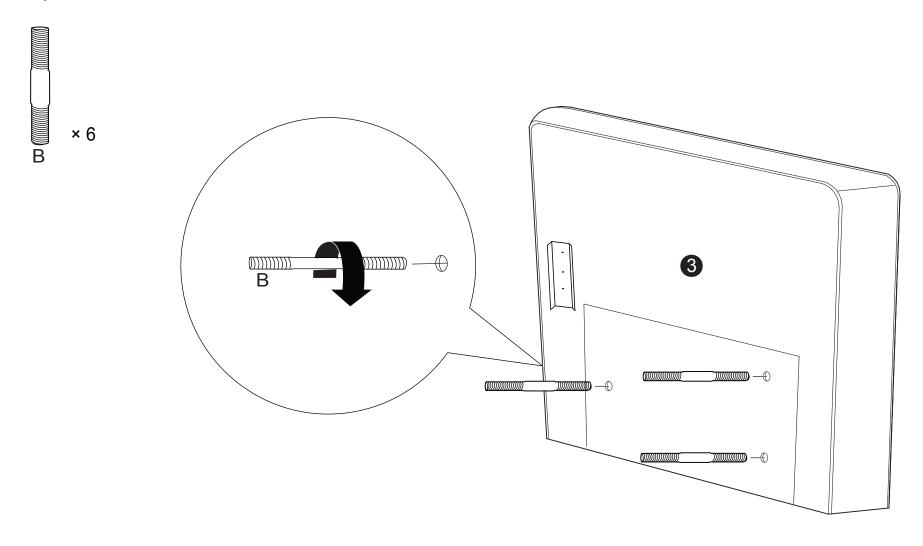


F Plastic Cap M8 QTY: 6 PCS

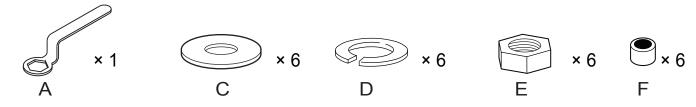
Step 1:




Step 2:

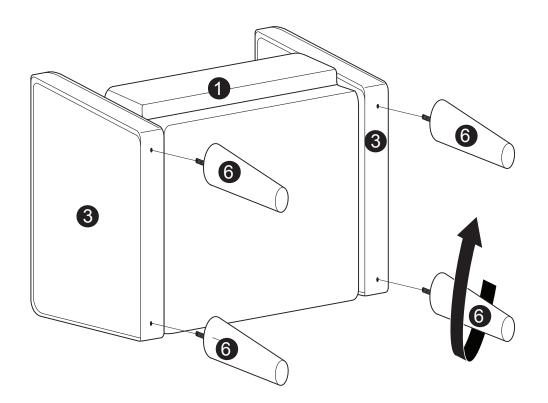


Step 3:

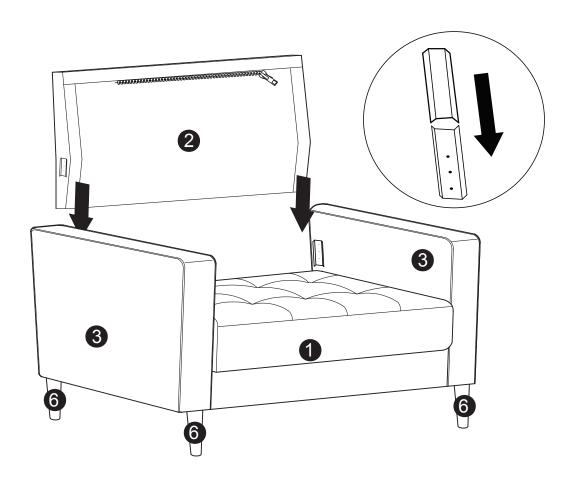




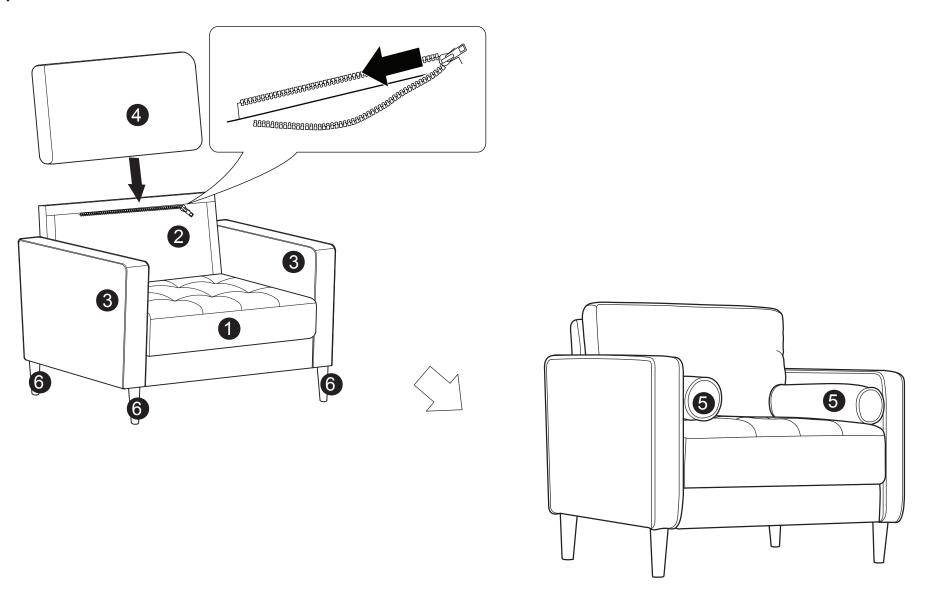
Step 4:



Step 5:



Step 6:



INSTALLATION COMPLETE:

